BIBLE PASSAGE: Genesis 1:20-2:7 God

Creates Animals and People

DISCUSSION QUESTIONS:

- 1. What was our story about today? (God's creation-animals and people, Adam and Eve.)
- 2. What was God's most special creation? (People)
- 3. Why did God create man? (To take care of the beautiful garden and his creation-plants, animals, etc.)
- 4. How did God create man? (Out of dust from the ground and breathed life into him)
- 5. Why did God bring all of the animals to Adam? (To name them, to take care of them.)
- 6. Do you think it would have been a big job to name all of the animals? (Yes)
- 7. How did God create a helper for Adam? (God, made Adam fall into a deep sleep and then He created a woman using a rib he took from Adam.)
- 8. Why are humans different from any other of Gods creations? (We were made in His image, He gave us a soul, we have unique sets of gifts and talents)
- 9..What did you learn about God and who He is in our lesson today? (Answers will vary)

*Recall the Bible story

Things you need: "Creation An/People CP" coloring pages and crayons

As your child colors, ask them the discussion questions. Help them answer any questions and see if they have any additional questions.

*Word Search

Things you need: "God Made People WS" page and a pencil or crayon

Find words from our Bible story today. Talk about any that your child does not understand.

*Activity Sheets

Things you need: Print the additional activity sheets.

Have some fun reinforcing what the Bible taught us today.

*Looking At God's Animal Creations

Things you need: Device to view webpage: https://zoo.sandiegozoo.org/live-cams

While a zoo trip may not be possible for you right now, you can spend time watching live cams at many zoos across the U.S. Talk about all the wonderful and creative animals God has made. Encourage your child to explore more about them.

*Creation Collage

Things you need: Old magazines, scissors, gluestick or glue, and a sheet of paper, posterboard or cardstock Cut out, or help your child cut out, pictures of things that God created and encourage your child to create a collage of all the things around us that He has made. Place somewhere in the house where your child can be reminded of His handiwork.

*Pray

Tell God "thank you" for all the wonderful things He has made around you – and for making you wonderful in His image! Ask Him to show you more about His creation around us.

*Monthly Memory Verse – Psalm 139:14 (NIV)

"I praise You because I am fearfully and wonderfully made; Your works are wonderful, I know that full well."

Word Search for God Made People

Find the words on the list that are hidden in the puzzle. The words can be left to right, up and down, or diagonally.



ADAM	DUST	FISH	LIFE
BIRDS	EDEN	GARDEN	MAN
BREATHED	EVE	IMAGE	WOMAN



God Made the Animals Word Scramble





Unscramble each of the clue words. Take the letters that appear in the circle boxes and unscramble them to find the answer to the last phrase.

	KYS			
	RAWLC			
	XISTH			
	THERA			
	AMN			
	SSLEBED			
	THIFF			
	LIFWILDE			
God Created the				
		and		
(


Hidden Pictures: Cod Made the Animals


Find these objects hidden in the picture below: book, clown's hat, fork, necktie, ring, rug, sherrif's badge, snail, sock





God Made People Crossword Puzzle





- 5. God brought these to the man to name.
- 7. The man and woman were not to eat the fruit from the tree of the knowledge of good and _____.
- 10. Name of the first woman

DOWN

- 2. God made the man from this.
- 3. What God said would be made "in Our image"
- 4. God wanted the man to name these.
- 6. God made the woman so the man would not be ...
- 8. In the middle of the garden was the tree of ...
- The garden was in _____.

